

Nursing Recruitment Fair



September 19 & 20, 2019

User Guide

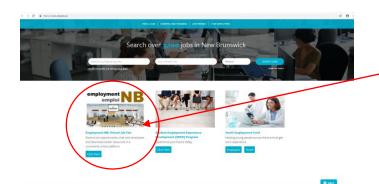
Register for the **free** event: www.NBJobs.ca





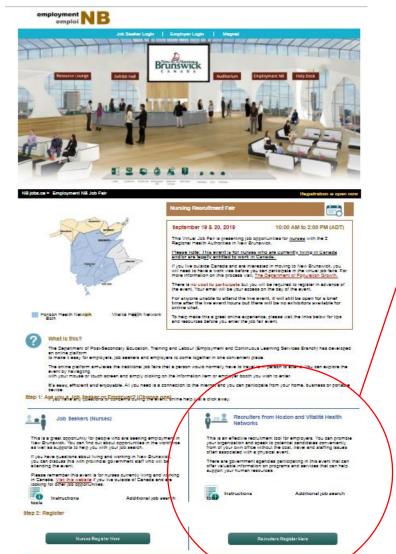


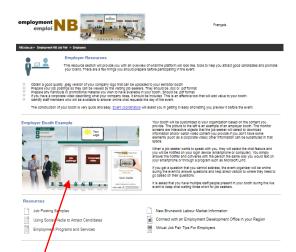
Visit www.nbjobs.ca



Select the Virtual Job Fair tile.

Step 1: Choose the recruiter option and select options in the right column of the webpage.

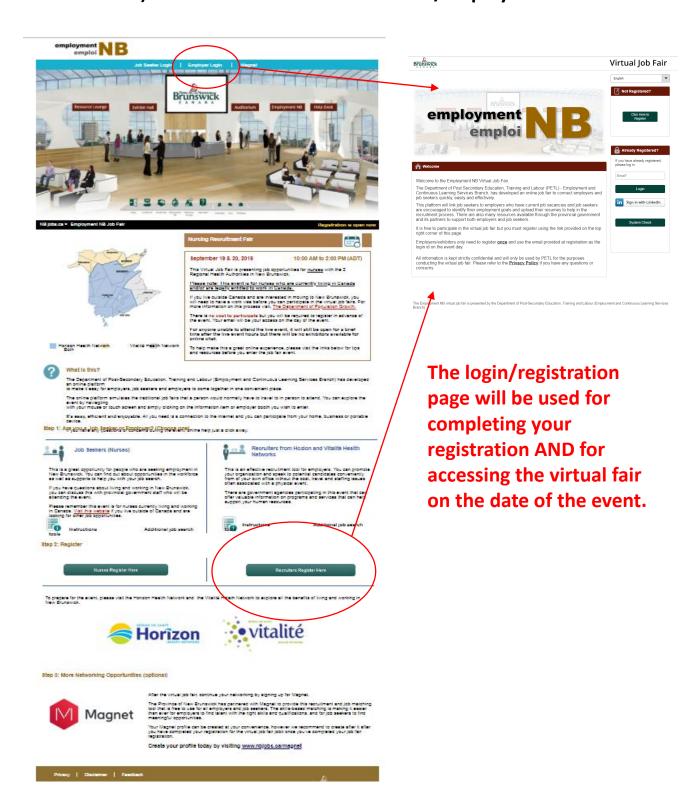




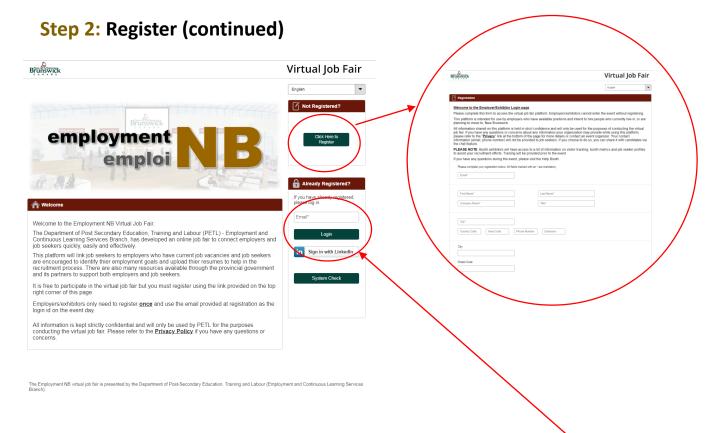
You can access additional resources such as step-by step instructions (this document) and tools to help you prepare for the event.



Step 2: When you are ready to register (which can be any time prior to the event). Select the button for Recruiters/Employers.







- You only register **ONCE**. The email you use at registration is your **login** access the day of the event.
- Everyone who is attending must register.

A few notes about registration:

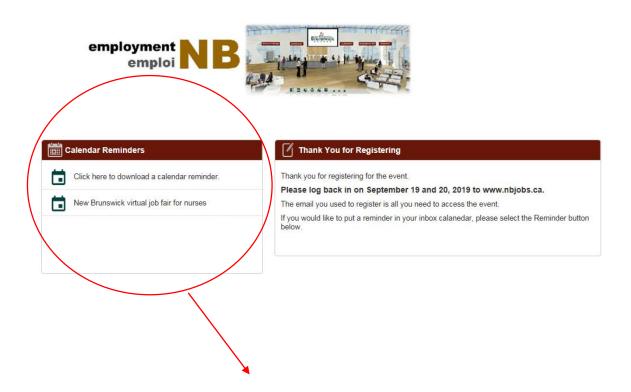
- Your contact info (email, phone) is for event organizers to contact you.
 The event organizers are Government of New Brunswick staff and your
 information will not be shared with anyone without your knowledge.
 Your information will be used by government staff to send you post
 event feedback surveys or to forward your contact info to job seekers
 or other government services (if requested by you to do so).
- You can attach your LinkedIn profile if you wish, though not required
- You can attach your resume to your registration form too. Recruiters can open your resume to view it. This is not required either as you can participate without uploading your resume.
- You can personalize your profile with a photo if you wish (optional).



A couple more things about registration:

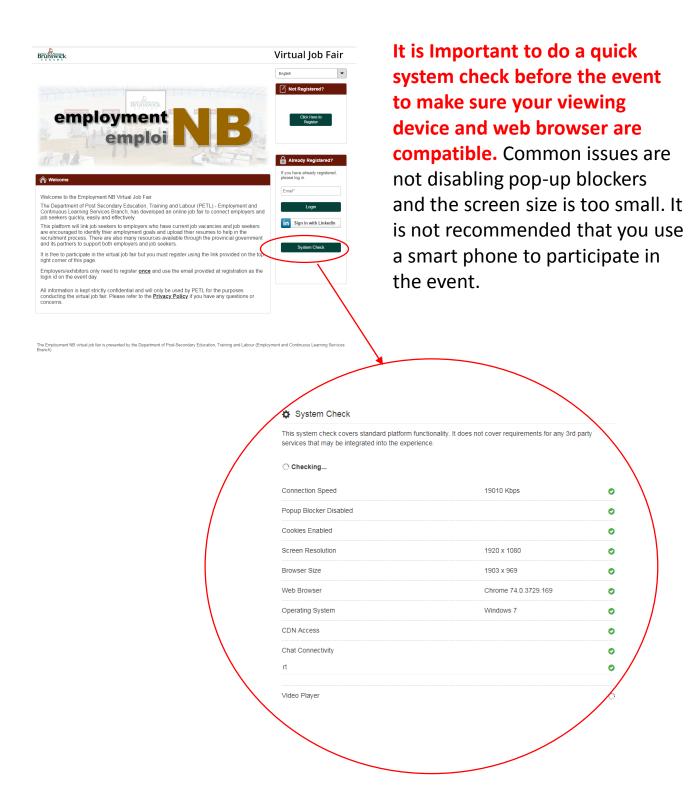
You will receive a confirmation screen (below) and follow-up email once your registration is complete.

Employment NB Virtual Job Fair



You can create event reminders for yourself in your calendar (Outlook)





Note: If you have system check issues you can't resolve, contact steven.carle@gnb.ca immediately.




Step 3: Participating in the virtual job fair




Visit www.nbjobs.ca

Select the virtual job fair tile.

Choose the recruiters/employers portal using either link option. Enter the email you used at registration to login.








Note: If you haven't registered prior to event day, you can still register on the day of the event and then enter.



Virtual Job Fair Lobby

FYI. If you need to modify your settings



You can navigate the event by using the event signage at the top of the screen or the navigation bar at the bottom of the screen.

You can be anywhere in the virtual environment and still be available to chat with people. IMPORTANT TIP: Turn your sound on your device as a bell will ring to notify you when you have a chat request. Your screen will also flash in the bottom right hand corner with the person's name.

At the top of the page, you can see everyone who is attending the event (Now Attending) and who is in the same location you are currently viewing (This Location). If you click on the number a drop down list will appear.

If you need help finding information or are experiencing technical difficulties, visit the help kiosk in the main lobby. The event organizer can assist you.



All employer booths are located in the Exhibit Hall


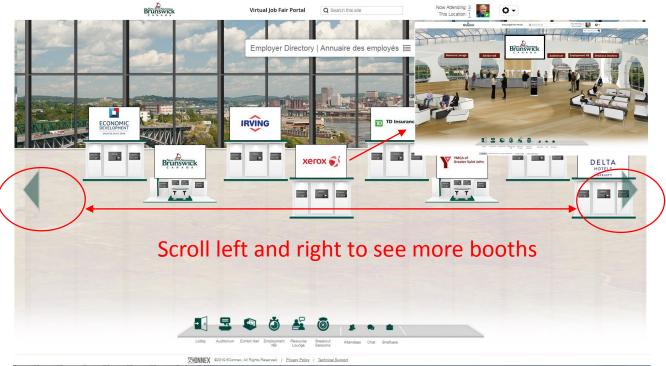


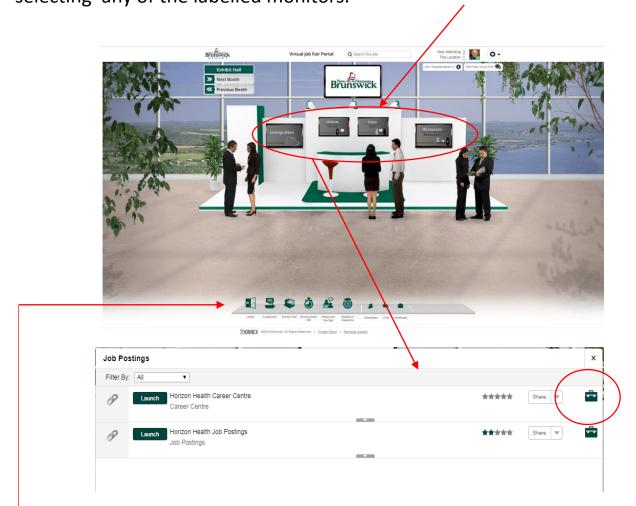
Exhibit Hall





Employer Booth

Once you enter a booth, you can view any of the booth resources by selecting any of the labelled monitors.



Clicking on a monitor will give you access to the contents. You can watch videos, visit websites and/or download content to view later.

You will notice a green briefcase next to each item. If you click on it, that item will be saved for you and emailed it to your inbox once you leave the event.

You can also move through the entire virtual event using the navigation bar at the bottom of the screen



Communicating with job seekers – text chat

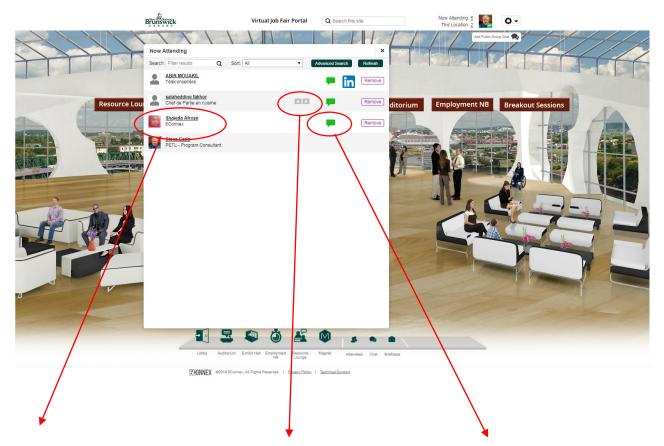
At the top of each booth is an Info/Representative tab.



To start a chat, a job seeker will find you in the Info/Representative tab and click on your name to start a chat. You can initiate a chat with a job seeker by finding them in the "This Location" or "Now Attending" tabs at the top right hand corner.







Select a job seeker's name name to view their profile and begin a text chat.

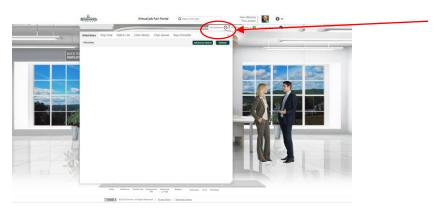
You can converse with other job seekers, employers and government representatives attending the job fair.

This is where a job seeker's uploaded resume will appear (as an icon). Click to view it. If someone connected their LinkedIn profile, you will see an icon for that beside their name as well.

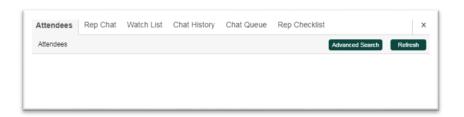
The green chat balloon indicates the person is available for a chat. Click the icon to open the chat window.



Rep Dashboard (Tracking and Metrics)

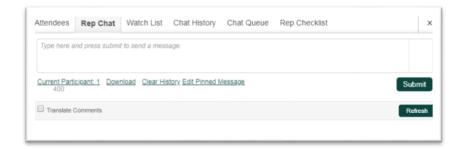


Every employer booth has a Rep Dashboard so you can track visitors, conversations and manage your booth in many convenient ways.



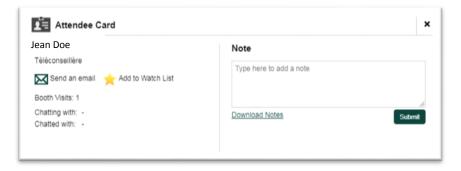
Attendees Tab:

One view of all attendees within the room; access to profile details, LinkedIn, chat.



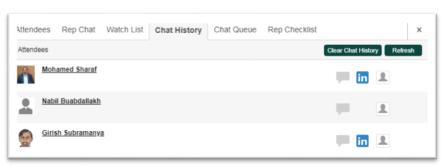
Rep Chat Tab:

Enables reps to connect with each other to better manage the attendees.



Watch List Tab:

An easy way to save attendees for follow up or tracking by individual reps or the whole account team.



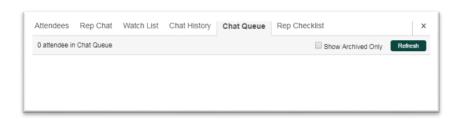
Chat History Tab:

Quick access to all rep chats.

Step 11: Rep Dashboard (Tracking and Metrics) - continued



Every employer booth has a Rep Dashboard so you can track visitors, conversations and manage your booth in many convenient ways.



Chat Queue:

Time stamps will be visible to show you how much time each person has been waiting in your booth.



Rep Checklist:

Important reminders will be placed here by the event coordinator for booth exhibitors to view.

If you do not have time to use any of these features, the event organizers can compile them for you after the event in a report.

Bonus Step: Magnet (optional)

Magnet is another tool you can use after the virtual job fair to continue your recruitment efforts. It operates much like a job board where you can post your jobs, but you can do so much more like refine your search for very specific skills and target market (connect) with candidate in the labour market who have those skills. This will save you a lot of time and effort.

Check out the information in the booth and talk to the representatives if you have questions. No obligation (and it's free!). This is just a recruitment resource the Province of New Brunswick is building to support employers.

